Experience of estimation of negative impact of noise to the human health in conditions of urban territories

Andrey V. Vasilyev

Institute of Ecology of Volga Basin of Russian Academy of Science – Branch of Samara Federal Research Center of Russian Academy of Science, Togliatti, Russian Federation **E-mail:** *avassil62@mail.ru*

Received 20 May 2021; received in revised form 3 June 2021; accepted 12 June 2021 DOI https://doi.org/10.21595/vp.2021.22106

Check for updates

Copyright © 2021 Andrey V. Vasilyev. This is an open access article distributed under the Creative Commons Attribution License, which permits unrestricted use, distribution, and reproduction in any medium, provided the original work is properly cited.

Abstract. Russian methods and approaches to estimation of noise influence to the human health are described. Criteria of risks to health damage during noise impact are suggested. Method and results of correlation-regressive analysis of population illnesses from noise negative impact are described. Dependences of population illnesses from noise are shown. For noise perception by different groups of population special questionnaires were developed. Results of population questionnaire survey are analysed. It was obtained that the older the age of inhabitants the most negatively they are percepting noise impact in the same conditions with the people of other ages. It is possible to state that there is exist reliable statistically important dependence of growth of morbidity according to considering noise from acoustical pollution and the growth of perception of inhabitants or negative noise impact.

Keywords: noise, impact, estimation, perception, human health, urban territories.

1. Introduction

Presently noise impact to the human health in industrial and domestic conditions is increasing every year and may be considered as one of the main factors of discomfort of population [1, 3-8].

Negative acoustical pollution is presently one of the main factors of inhabitant discomfort [4, 7, 8]. Damaging influence of intensive noise to the human's health is not restricted only by impact to ears. It is known, that noise is affecting to the human's central and vegetative nervous systems, influencing to the human's psychological condition etc.

Noise measurement and perception results in conditions of urban territories of Samara region of Russia is showing that there are noise dangerous zones of dwelling territory for significant number of inhabitants. Values in a number of measured points are exceeding or extremely close to maximally admitted normative requirements.

This paper is devoted to the problems of discussion of approaches and of results of estimation of noise impact to the health of inhabitants in conditions of urban territories.

2. Russian approaches to estimation of noise influence to the human health

Methods of estimation of noise influence to the human health in Russia are described in several documents: Sanitary norms SN 2.2.4/2.1.8.562-96, Inter-State Standard 23337-2014 Noise. Methods of noise measurement in residential areas and in the rooms of residential, public and community buildings (corresponding to ISO 1996-1:2003* Acoustics - Description, measurement and assessment of environmental noise - Part 1: Basic quantities and assessment procedures and ISO 1996-2:2007 Acoustics - Description, measurement and assessment of environmental noise - Part 2: Determination of environmental noise levels) etc. For measurements in every of points according to 23337-2014 Standard requirements of equivalent sound levels values of equivalent and maximal sound levels it is necessary to determine. Measured noise levels are evaluating according to requirements of which normative parameters for unstable noise are equivalent sound levels L_{Amax} , dBA, octave and 1/3 octave spectra of sound

pressure (dB). For evaluation of obtained results following normative values of equivalent and maximal sound levels are used:

$L_{Aecvnorm} = 55 \text{ dBA} + 10 \text{ dBA} = 65 \text{ dBA},$	(1)
$L_{Amaxnorm} = 70 \text{ dBA} + 10 \text{ dBA} = 80 \text{ dBA}.$	(2)

Time of noise evaluation T in houses of dwelling and public buildings and in living territory should be accepted in the day-time – continuously during 8 hours, at night – continuously during 0,5 hour (in the most noisy periods of day).

Measurement of unstable noise should be carried out at the periods of time of noise evaluation T, which include all typical variations of noise regime in evaluated point. Duration of every measurement of unsteady noise Tm in every point should be at least 30 minutes.

During noise measurements equipment should not be influenced by affection of vibration, magnetic and electrical fields, radiations and other unfavorable factors, influenced to measurement results.

Measuring microphone should be directed to the side of main noise source and be removed at least to 0,5 m from the operator, carrying out the measurement. In case, if in house impossible to determine the main noise source, microphone axis should be directed perpendicular to floor surface.

Measurements have been conducted in daytime in weekdays mainly in rush hours and also during to the lunch-time and in night time (since 23.00 till 7.00).

As a measuring parameters equivalent sound levels L_A and maximal sound levels L_{Amax} (dBA), octave and 1/3 octave spectra of sound pressure (dB) were used.

Results of measurements in every point it is necessary to present as measurements registration forms, which including date, time and place of measurements carrying out, measuring point numbers and digital data of readings of noise levels in measured point, as well as in form of spectral presentation of sound pressure levels.

It should be noted that the Russian system used for the control of noise pollution is differs from EU approaches [3, 5]. In Russia there are only two periods of noise estimation: day (since 7.00 till 23.00) and night time (since 23.00 till 7.00). There is no long period measurement, only day measurement In European Union countries the common way to evaluate urban noise is based on weekly long period measurement, sometimes distinguishing and weighting working days from festive ones contributions. There are three periods of estimation: day, evening and night. The evaluation of noise level is performed by:

1. Measuring (over a 24-hours or 7-days monitoring time) the source noise emissions in points at standard distances and heights all along the linear sources and all around the punctual ones.

2. Characterizing sources by type, speed, traffic volume and density, length or surface and other features.

3. Calculating the emitted sound power of each category of noise source (for example as logarithmic mean of the measured sound level of all transits and events in that category).

4. Applying simulation algorithm to the measured data to find the noise impact levels ante-operam on each floor of each receiver facade.

3. Peculiarities of noise influence perception by the inhabitants

In Russia for estimation of noise influence to the health of population typically different approaches are used:

- Analysis of inhabitants complaints to noise disturbance.

– Analysis and comparison of population sick rate in database of Russian medical institutions (polyclinics, hospitals etc.) with measured results of noise measurement for the certain territories.

- Inhabitants self-estimation of health state depending on the conditions of protection from noise disturbance etc.

As an example of approaches to estimation of noise influence to the health of population used in Russia let us show some results of estimation of noise impact to the health of population of Komsomolsky district of Togliatti city of Russia. Research of noise impact to the health of population included statistical data analysis of illnesses related with biological impact of noise to the inhabitants. The group of such illnesses includes in total 14 units of illnesses: cardio-vascular system, nervous system, alimentary canal etc. 3 kinds of comfort of living conditions were selected: poor, satisfactory, good.

The data have been gathered taking to consideration results of measurements of noise load of living territory and medical statistic data of morbidity of population of Komsomolsky district of Togliatti city of Russia, which were took from policlinic as statistic of illnesses of population. The noise measurements and data collection in policlinic were done during several years.

A number of inhabitants in houses is different, therefore it is necessary to transform the primary data in the wat to compare the values. In our case the optimal solution is transforming of primary information according to the Eq. (3):

$$\hat{x} = \frac{x}{\kappa'},\tag{3}$$

where x – is a number of cases of morbidity in investigated house; κ – a number of flats in house; \hat{x} – transformed value of morbidity.

The data according to the measured equivalent (L_{Aecv}, dBA) and maximal (L_{Amax}, dBA) sound levels and transformed (or relative) meanings of morbidity (Z) were determined by using of Eq. (3) [7].

Value Z_o (value of morbility) is including all illnesses according to nosologies, Z_s – cardio-vascular illnesses, Z_n – nervous system desease.

Due to the fact that equivalent and maximal sound levels were measured in day and night time, for which normative values are different it is reasonable to use the value F_n , determining deviation of measured data from the sanitary admissible norms. For example, if the value F_n is -4, it means that noise level in this case is on 4 dBA lower of the maximal admissible by sanitary norms noise level.

Results of analysis are showing tendency of growth of morbidity from the factor determining deviation of noise levels from sanitary admissible norms (Fig. 1-3).

Questionnaire was developed allowing to estimate the dependence susceptibility of population from the general sate of health, age and duration of living in the noisy territory.

Survey of population living in the territories with different levels of noise load was done according to the following questions:

1. Sex.

2. Age.

3. Duration of living in the noisy territory.

4. Conditions of operation (increased noise load (+) or not (-)).

5. Estimation of comfort of living conditions from the point of view of increasing of noise level (good (G), satisfactory (S), unsatisfactory (U) and poor (P)).

6. Estimation of own state of health (good (G), satisfactory (S), unsatisfactory (U) and poor (P)).

Analysis of collected questionnaire data allows us to conclude:

– Inhabitants of houses situated in zones with increased noise levels the worse are appreciating their own living conditions the longer term of their living in the territory of investigations.

- The older age of inhabitants, the evidently their negative perception of presence of combined acoustical pollution with other impacts (e.g. electromagnetic fields).

- The worse the respondents are appreciating the state of their own health, the negatively (from the point of view of noise impact) they are appreciating the comfort of living conditions.

Concerning estimation of noise impact to the population it should be note that it is well known,

that the strongest impact produced by noise effects on man is in frequency range from 1000 to 4000 Hz (middle- and high frequencies). But for urban territory environment the most strong noise impact to the city population is first of all caused by low frequency noise (from 20 to 300 Hz). Analysis of population complaints confirms it [2, 6]. Low frequency noise is spreading for a long distances without significant absorption and may cause significant discomfort and illnesses of population and professional illnesses of workers.

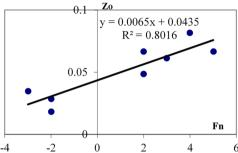


Fig. 1. Dependence of illnesses of population of Komsomolsky district of Togliatti city of Russia according to the all nosologes taking into consideration (Z_{o}) from the noise load (F_{n})

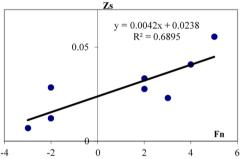


Fig. 2. Dependence of illnesses of population of Komsomolsky district of Togliatti city of Russia according to the cardiovascular illnesses taking into consideration (Z_s) from the noise load (F_n)

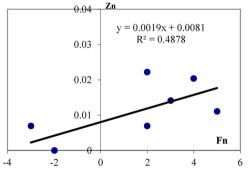


Fig. 3. Dependence of illnesses of population of Komsomolsky district of Togliatti city of Russia according to the nervous system disease taking into consideration (Z_n) from the noise load (F_n)

4. Conclusions

Approaches to noise estimation and noise influence perception to the human health are described. Method and results of correlation-regressive analysis of population illnesses from noise negative impact are described. Dependences of population illnesses from noise are shown.

Analysis of collected questionnaire data allows us to conclude:

– Inhabitants of houses situated in zones with increased noise levels the worse are appreciating their own living conditions the longer term of their living in the territory of investigations.

- The older age of inhabitants, the evidently their negative perception of presence of combined acoustical pollution with other impacts (e.g. electromagnetic fields).

- The worse the respondents are appreciating the state of their own health, the negatively (from the point of view of noise impact) they are appreciating the comfort of living conditions.

Thus, taking to consideration results of measurements of noise levels in urban territory conditions, the medical statistic data of morbidity of population on the example of Komsomolsky district of Togliatti city of Russia, the results of collected questionnaire data it is possible to state that there is exist reliable statistically important dependence of growth of morbidity according to considering nosologies from acoustical pollution and the growth of perception of inhabitants or negative noise impact.

Results of research are also showing that methods of noise estimation and perception by population are should be improved taking to account additional conditions and factors.

Results, described in this paper, may be useful for development of efficient methods and solutions of protection of human health from the impact of increased levels of noise.

References

- Altintasi O., Tuydes Yaman H., Tuncay K. Detection of urban traffic patterns from floating car data (FCD). Transportation Research Procedia, Vol. 22, 2017, p. 382-391.
- [2] Jakobsen J. Danish guidelines on environmental low frequency noise, infrasound and vibration. Journal of Low Frequency Noise, Vibration and Active Control, Vol. 20, 2001, p. 141-148.
- [3] Luzzi S., Vassiliev A. V. A Comparison of noise mapping methods in Italian and Russian experiences. Proceedings of International Scientific Conference Forum Acusticum-2005, Budapest, Hungary, 2005, p. 1051-1056.
- [4] Santiago J. S., Pons J. New acoustic map of Madrid. Proceedings of Inter-Noise International Congress, Vol. 1, 2000, p. 3573-3576.
- [5] Vassiliev A. V. Recent approaches to environmental noise monitoring and estimation of its influence to the health of inhabitants. Proceedings of 14th International Congress on Sound and Vibration, 2007, p. 3242-3249.
- [6] Vasilyev A. V. Russian experience of transport noise estimation and mapping. Journal Akustika, Czech Republic, Vol. 32, 2019, p. 105-109.
- [7] Vasilyev A. V., Rozenberg G. S. Monitoring of noise pollution in living area of Togliatti city and estimation of it influence to the health of inhabitants. Proceedings of Scientific-Practical Journal Safety in Technosphere, Vol. 3, 2007, p. 9-12.
- [8] Vassiliev A. V., Utkin N. D., Pereshivailov L. A. Transport noise affection to the housing estates. Proceedings of the 8th International Congress on Noise as a Public Health Problem, Rotterdam, The Netherlands, 2003, pp. 258-259.